



George Town Council 2005 election report

Table of contents

Local Government Elections in Tasmania Report on the 2005 George Town Council Election List of Councillors following the 2005 elections Councillor results Mayor and Deputy Mayor results

Local Government Elections in Tasmania

Every two years elections are held in all 29 councils for the positions of mayor and deputy mayor and half the councillor positions. Where required, by-elections are held concurrently for vacancies that have occurred since the last elections.

The Tasmanian Electoral Commission (TEC) supervises the conduct of elections in accordance with the *Local Government Act* 1993. Elections by postal ballot have been held in 1994, 1996, 1999 (deferred from 1998), 2000, 2002, 2005 (deferred from 2004) with the next elections due in October 2007.

Since 2000 mayors and deputy mayors are elected directly by the electors in all municipal areas. Previously, in most councils, mayors and deputy mayors were elected by the councillors at the first meeting of a new council.

Candidate information booklets and complete election results for the state are available from the TEC and are posted on the TEC website www.electoral.tas.gov.au.

2005 Election timetable	
Notice of election published	Saturday 10 September
Electoral rolls closed	6 pm Thursday 15 September
Nomination period	12 September— 12 noon on 26 September
Nominations closed	12 noon Monday 26 September
Nominations announced & draw for ballot paper positions	12 noon Tuesday 27 September
Ballot material delivered to electors	11–14 October
Polling period	11–25 October
Close of poll	10 am Tuesday 25 October

Casual vacancies

Casual vacancies are filled by recount where possible, unless the vacancy occurs within 6 months of a forthcoming election. Only unelected candidates from the relevant election may contest a recount. A candidate elected at a recount serves until the next council election. If a recount is not possible, a by-election is held—with the candidate elected to serve for the remainder of the term of office of the original councillor.

Elector polls

A council may hold an elector poll on any issue it determines. It may also be required to hold an elector poll following petitions from electors in accordance with Part 6 of the Act. A council is not bound by the result of an elector poll.

Electoral system

Voting in Tasmanian local government elections is not compulsory.

Elections for councillor positions are conducted using a system modelled on the Hare-Clark method of proportional representation used in Tasmanian House of Assembly elections.

Mayoral and deputy mayoral elections use a preferential system similar to that used for Tasmanian Legislative Council and Federal House of Representatives elections.

Bruce Taylor ELECTORAL COMMISSIONER January 2006

Report on the 2005 George Town Council Election

Elections were held for the positions of Mayor and Deputy Mayor for 2 year terms, and 4 Councillors for 4 year terms.

For the 2005 Local Government elections, 4997 George Town electors were enrolled, comprising 4615 (92.36%) from the State House of Assembly roll and 382 (7.64%) from the General Manager's roll.

The percentage of George Town electors returning their ballot papers was 62.68%, in comparison with 58.52% statewide.

Candidates at the 2005 elections

Mayor			Councillors	
∗ BURT, Douglas	George Town		BRODIE, Rosemary	George Town
		*	BROOMHALL, Roger	George Town
		*	CORY, Tim	George Town
Deputy Mayor			FRANKCOMBE, Andrew	Pipers River
	Beechford	*	GEALE, Stephen Norman*	George Town
	s Low Head		GIBBONS, Dean	George Town
~ '			MACKRILL, Don*	George Town
* denotes elected candid	ate		PALATINUS, Tameka	George Town
* denotes seeking re-elec			PARSELL, Peter	George Town
			PETERS, John	George Town
		*	WALLACE, Bob*	Hillwood
Deputy Mayor BARWICK, Heather Jean ★ TAYLOR, Andrew Charles * denotes elected candid * denotes seeking re-elect	s Low Head	*	GEALE, Stephen Norman* GIBBONS, Dean MACKRILL, Don* PALATINUS, Tameka PARSELL, Peter PETERS, John	George Towr George Towr George Towr George Towr George Towr George Towr

George Town Councillors following the 2005 elections

Mayor	9 Councillors			
term ends 2007	term ends 2009	term ends 2007		
BURT, Douglas	CORY, Tim	ARCHER, Lawrence		
Deputy Mayor <i>term ends</i> 2007	GEALE, Stephen Norman	BARWICK, Heather J		
	BROOMHALL, Roger	WIDDOWSON, John		
TAYLOR, Andrew Charles	WALLACE, Bob	TAYLOR, Andrew		
		BURT, Douglas		

George Town Council

Polling closed at 10am 25 October 2005

Number to be elected: 4

Returning Officer: Mrs Suzie Rogers

Electors enrolled: 4997 Declarations returned: 3132 Response: 62.68%

Declarations rejected: 52 Declarations admitted: 3080 Rejection rate: 1.66%

							Candidates		
		BRODIE	BROOMHALL	CORY	FRANKCOMBE	GEALE	GIBBONS	MACKRILL	PALATINUS
Count 1	Total	281.00	368.00	433.00	252.00	381.00	233.00	314.00	202.00
	Progress Totals	281.00	368.00	433.00	252.00	381.00	233.00	314.00	202.00
Count 2	Votes Transferred	2.00	6.00	5.00	2.00	15.00	13.00	6.00	14.00
	Progress Totals	283.00	374.00	438.00	254.00	396.00	246.00	320.00	216.00
Count 3	Votes Transferred	6.00	12.00	15.00	8.00	10.00	12.00	7.00	16.00
	Progress Totals	289.00	386.00	453.00	262.00	406.00	258.00	327.00	232.00
Count 4	Votes Transferred	60.00	31.00	31.00	16.00	29.00	32.00	9.00	- 232.00
	Progress Totals	349.00	417.00	484.00	278.00	435.00	290.00	336.00	0.00
Count 5	Votes Transferred	46.00	42.00	38.00	- 278.00	42.00	32.00	31.00	
	Progress Totals	395.00	459.00	522.00	0.00	477.00	322.00	367.00	
Count 6	Votes Transferred	57.00	44.00	53.00		75.00	- 322.00	51.00	
	Progress Totals	452.00	503.00	575.00		552.00	0.00	418.00	
Count 7	Votes Transferred	62.00	71.00	87.00		98.00	-	- 418.00	
	Progress Totals	514.00	574.00	662.00		650.00		0.00	
Count 8	Votes Transferred	15.93	20.99	- 63.00					
	Progress Totals	529.93	594.99	599.00		650.00			
Count 9	Votes Transferred	17.69	15.61			- 51.00			
	Progress Totals	547.62	610.60	599.00		599.00			

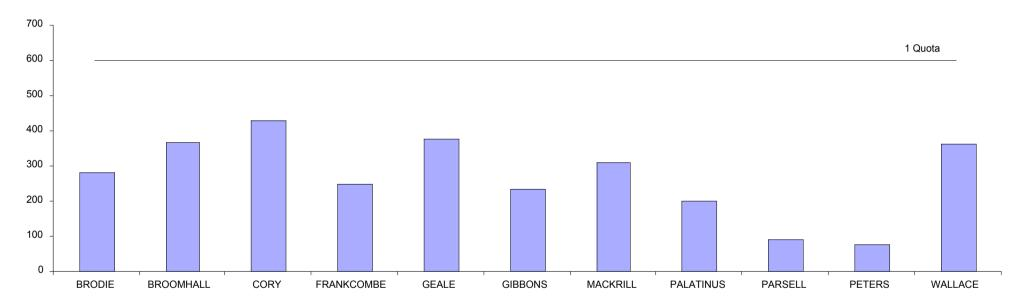
Ballot paper adjustment: 9

Total ballot papers: 3071

Formal Votes: 2994 Informal ballot papers: 77 Informality rate: 2.51%

Quota = 599

	PETERS	WALLACE	Exhausted	Loss (Gain) by Fraction	Total Votes	Remarks
 92.00	76.00	362.00	0.00	0.00		
92.00	76.00	362.00	0.00	0.00	2994.00	PETERS excluded
 7.00	- 76.00	6.00	0.00	0.00		PETERS' votes distributed
99.00	0.00	368.00	0.00	0.00	2994.00	PETERS fully excluded, PARSELL excluded
 99.00		13.00	0.00	0.00		PARSELL's votes distributed
0.00		381.00	0.00	0.00	2994.00	PARSELL fully excluded, PALATINUS excluded
		24.00	0.00	0.00		PALATINUS' votes distributed
		405.00	0.00	0.00	2994.00	PALATINUS fully excluded, FRANKCOMBE excluded
		43.00	4.00	0.00		FRANKCOMBE's votes distributed
		448.00	4.00	0.00	2994.00	FRANKCOMBE fully excluded, GIBBONS excluded
		36.00	6.00	0.00		GIBBONS' votes distributed
		484.00	10.00	0.00	2994.00	GIBBONS fully excluded, MACKRILL excluded
		89.00	11.00	0.00		MACKRILL's votes distributed
		573.00	21.00	0.00	2994.00	MACKRILL fully excluded, CORY elected 1, GEALE elected 2
		21.72	4.34	0.02		CORY's surplus distributed
		594.72	25.34	0.02	2994.00	
		15.61	2.08	0.01		GEALE's surplus distributed
		610.33	27.42	0.03	2994.00	BROOMHALL elected 3, WALLACE elected 4



George Town Councillor 2005 First Preferences


George Town Mayor— Douglas Burt Elected unopposed

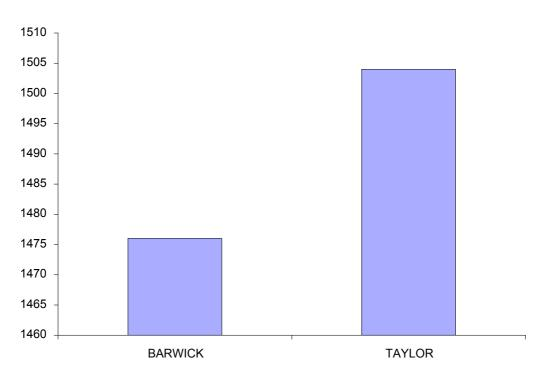
George Town Council

Polling closed at 10am 25 October 2005 Returning Officer: Mrs Suzie Rogers

Deputy Mayor

Declarations admitted: 3080 Ballot paper adjustment: 9 Total ballot papers: 3071 Formal Votes: 2980 Informal ballot papers: 91 Informality rate: 2.96%





George Town Deputy Mayor 2005 First Preferences